

Planning Inclusive Communities Research Project

	<u>AR</u>
_	

The Storyboard Project - Sharing your Story about Inclusive Communities



Sometimes it is easier to tell a story about what inclusive communities look like and mean to you.



When we say **community**, we mean where you live. Your home. For example, you live in a suburb in the Clarence City Council area.



When we say **inclusive**, we mean you have the same opportunities to do things in your community like everyone else.



To help you tell your story we have some questions for you.



When using this Storyboard book, you can:

- Show your answers (drawing, design, photos, collage, etc.)
- Write your answers
- If there is a better way for you to tell us your story please let us know.



Once you have finished this please send it back to us (follow the instructions on the last page).

We look forward to hearing your story



Your private information stays private.

We will keep information about you safe.

No one will know

- your name
- age

But

• where you live.



We may use your answers later

your name will **not** be used.



You can ask someone to help you answer these questions.



Remember – You can stop the Storyboard at any time.



Submitting the Storyboard is a sign of your consent.

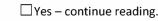
QUT Ethics Approval Number: 1900000898



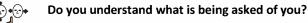


Please answer the following questions before starting

Have you have read the information sheet?









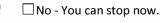
☐ Yes – continue reading.

□ No -You can stop now. Please ask someone for help or you can contact the researcher Dr Lisa Stafford lisa.stafford@qut.edu.au, Or Phone: 07 3138 4595

Do you want to do this Storyboard activity?



Yes – continue reading.



What is your age?

□9-12 □13 – 17 □18-24 □25 – 34 □35-64 □65+



If you **are under the age of 18**, you will need to give your parent/ guardian details before starting.



Parent/ Guardian name: ______



Best contact details (phone, email, etc): ______



Which council area do you live in?

 \Box Clarence City Council and the Greater Hobart area.

□ Gympie Regional Council.



If you do not live in the Clarence City Council and the Greater Hobart area or



Gympie Regional Council, you can stop now.



Where do you live? (suburb or postcode) _____



Do you identify as a person with a disability and/or chronic illness?



□Yes – continue reading.



 \Box No – please answer the next question.



If no, are you are sibling/Family member?



□Yes – continue reading.



□ No - If no you can stop the Storyboard!

Is anyone helping you complete the Storyboard?

☐ Yes – if yes, who? ______

No – continue reading.

Would you like to be involved in an interview about your Storyboard?
□Yes.
□No.
If yes, what is your name: and What is best way to contact you (phone, email, etc):
Would you like to be updated on the project?
□Yes.
□No.
If yes, what is your email or postal address:



This page will be removed from your Storyboard to keep your information safe.



Doing the Storyboard



This next section will ask you questions about your community.

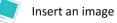
There are 5 questions.



For each question you can:



Write your answer





Your images can be drawings, paintings or collages.

You can skip any question you do not want to answer.



You can now start the Storyboard

www.planninginclusivecommunities.com/storyboard-project

Tell us about your community



1. What do you like about it?

Tell us about your experience



3. What helps you to be included? For example, what services, activities, spaces, people help you to be included?

You can tell us by writing your answer, inserting an image or choosing the images of things that help you to be included.

2. How does it include people with disabilities and/or chronic illness?



Choose what images below help you to be included. You can choose as many as you 🛫 🌌 🚮 want.



Accessible public

□ Pathways/ help you get around

□ Sporting and footpaths/ things that recreational activities



Town centres and shopping centres



transport

□ Accessible Information



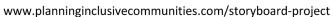






Public Spaces







Tell us about your Experience



4. What doesn't help you to be included? For example, what services, activities, spaces, people do not help you to be included?

You can tell us by writing your answer, inserting an image or choosing the images of things that do not help you to be included.

Making your community better

5. Design your ideal inclusive community. (services, activities, spaces, people)



Choose what images below do not help you to be included. You can choose as many as you want.





□ Pathways/ footpaths/ things that



help you get around



□ Sporting and recreational activities

Town centres and shopping centres



□ Social Services – libraries and



community centres



Public Spaces

Returning your Storyboard Book

Take a photo of your Storyboard or save a copy.

Once you submit your Storyboard book, we are unable to return it.

There are a couple of ways you can share your story with us. You can:

- Paring your Story about Inclusive Communities
- Take a photo and email the photos to us



Scan your Storyboard book and email the scanned copy to us –

inclusive communities@qut.edu.au

Post your Storyboard to us. You can post it to:

- School of Public Health and Social Work
- Queensland University of Technology

GPO Box 2434

- Brisbane, QLD, 4001
- Contact us is you would like us to send you a you a prepaid envelope.

Please contact us if you have any questions:



Email: inclusivecommunities@qut.edu.au

Phone us: 07 3138 4595